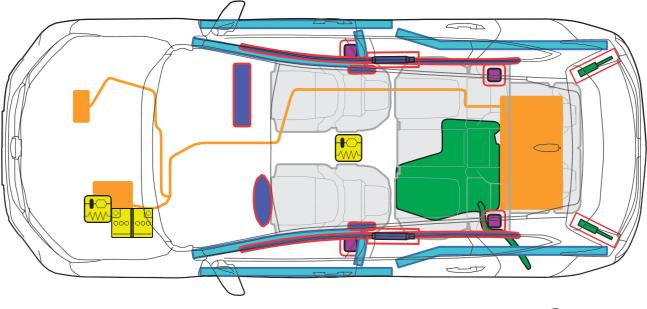
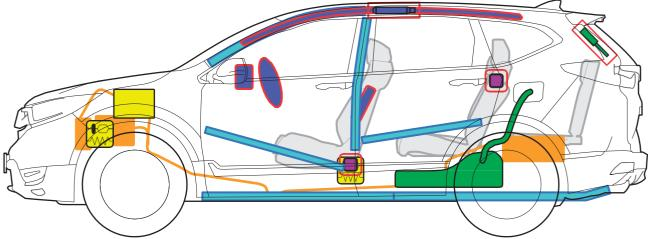


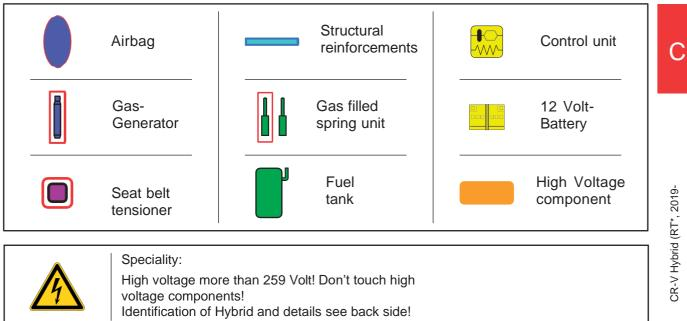


CR-V Hybrid (RT*, 2019-)





Legend



Detection characteristics:

- Hybrid logo on fenders and right side of Tailgate
- Orange coloured wires, or wire covers



High Voltage shut down Push and hold the ENGINE START/STOP button for 2 seconds remove remote control from the vehicle and move it at least for 10m away or Locate and cut the negative 12 Volt Battery cable and the DC/DC converter cable



Electric shock! Unprotected contact with any charged highvoltage component can cause serious injuries or death!

The high voltage battery is located in the trunk

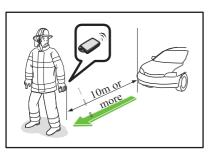


Identification of the remaining high

voltage components:



 $\frac{Shut down procedure 1:}{Push and hold = 2s}$ Up to 5 min after deactivation still high voltage on system.



<u>Shut down procedure2:</u> Remove or cut the negative terminal side from 12V battery. Remove fuse box cover, and remove or cut front terminal in the picture

